

Ground breaking
Simulation Solutions

physics on screen

How Compare-function can become the secret ingredient for reducing model build-up effort

Michael Tryfonidis

Contents

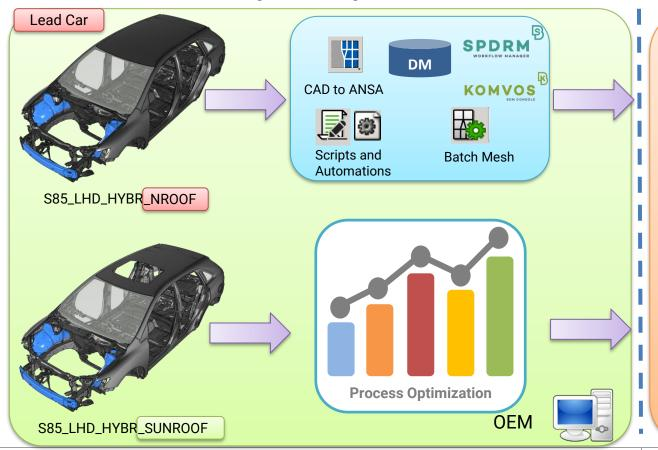
- Motivation
- Requirements
- Commonalities
- Compare aids decision making
- Outcome
- Further uses

Motivation: Model Preparation process





Motivation: Model Preparation process





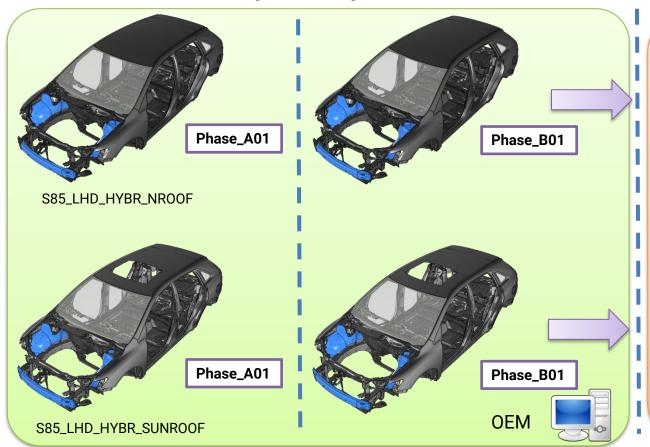
- 100% Ready2Run FE-Model
- Pay less than for [





Engineering Service Supplier

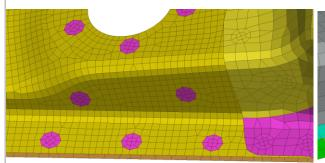
Motivation: Model Preparation process



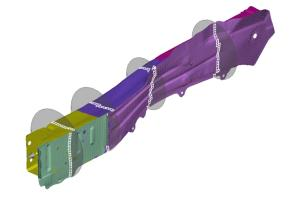
- 100% Ready2Run FE-Model
- Pay less than for Phase_A

- 100% Ready2Run FE-Model
- Pay less than for Phase_A

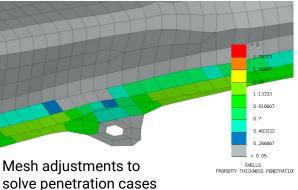


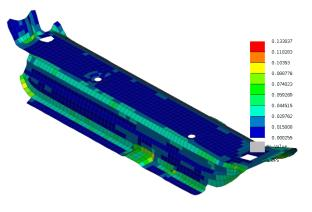


Special meshing for welding



Boundary Conditions and Output Requests





Several additions such as forming simulation data, composite data etc.

Model Preparation Process

Requirement is to inherit the most from the reference ready-2-run FE-include files

- Special meshing for welds
- Contacts, sets
- Output requests
- Any other special adjustment

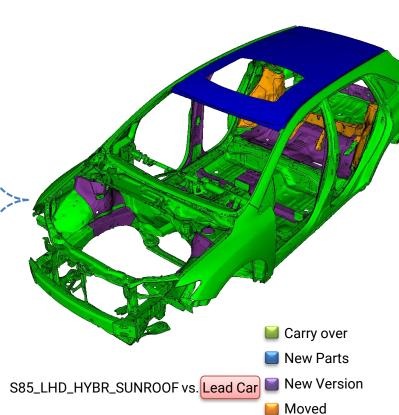








S85_LHD_HYBR_SUNROOF



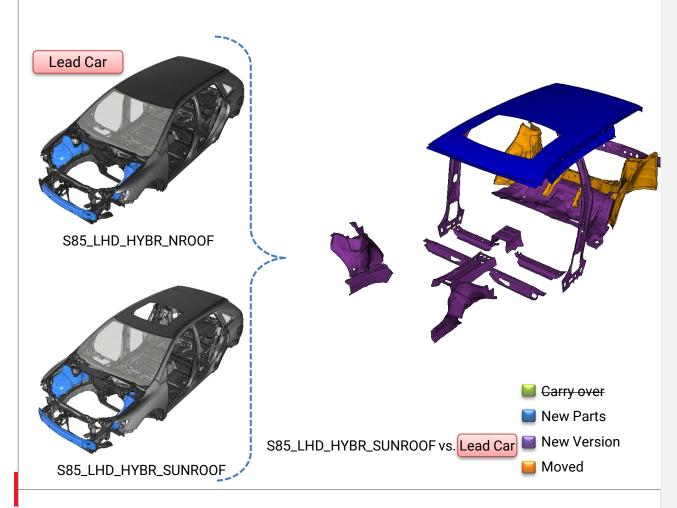
Compare Commonalities

Calculate the commonality factor of a model by comparing it's structure to a reference model.

Requires CAD-Attribute:

- Part/Module Id's
- Version
- Transformation
 Matrix



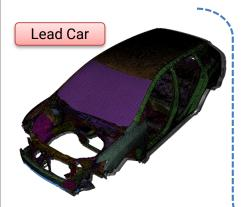


Compare Commonalities

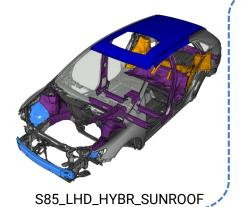
Calculate the commonality factor of a model by comparing it's structure to a reference model.

Requires CAD-Attribute:

- Part/Module Id's
- Version
- Transformation Matrix



S85_LHD_HYBR_NROOF Ready2Run FE-Model



Ready2Run FE-Model means

- Might require the input of multiple files
- Cannot rely on the existence of hierarchic info
- No ANSA-comments
- Cannot rely on nomenclatures



Compare Tool

Compare in Detail Requirements

Dealing with FE-Includes





Parts may consist of multiple pids or FE-element types chosen

Compare in Detail Requirements

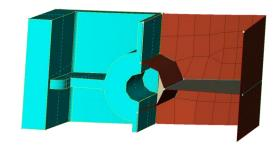
Dealing with FE-Includes

 Group FE-entities into parts to enable comparison





Parts may consist of multiple pids or FE-element types chosen



Recognize solid vs. midsurface comparison cases

Compare in Detail Requirements

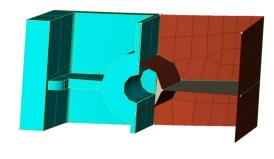
Dealing with FE-Includes

- Group FE-entities into parts to enable comparison
- Solid vs mid-surface description

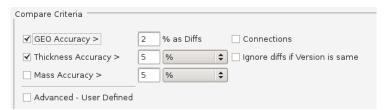




Parts may consist of multiple pids or FE-element types chosen



Recognize solid vs. midsurface comparison cases



Compare criteria to decide when a difference should actually be considered as such

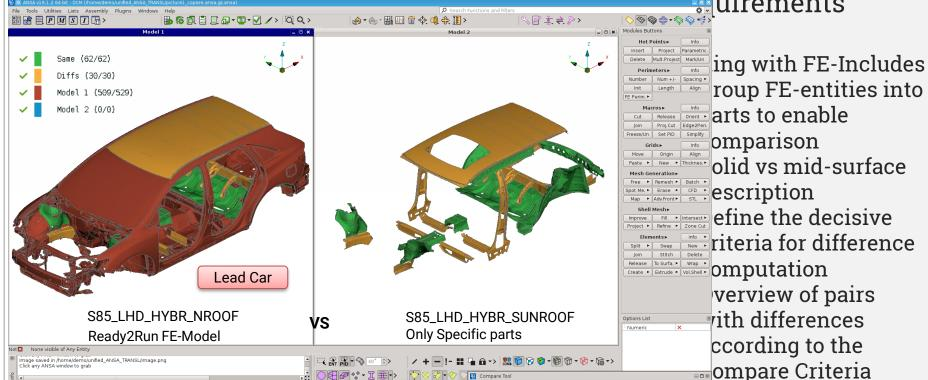
Compare in Detail Requirements

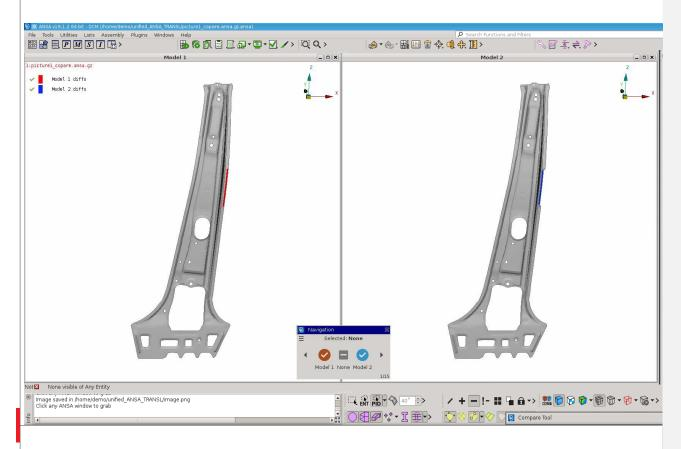
Dealing with FE-Includes

- Group FE-entities into parts to enable comparison
- Solid vs mid-surface description
- Define the decisive criteria for difference computation



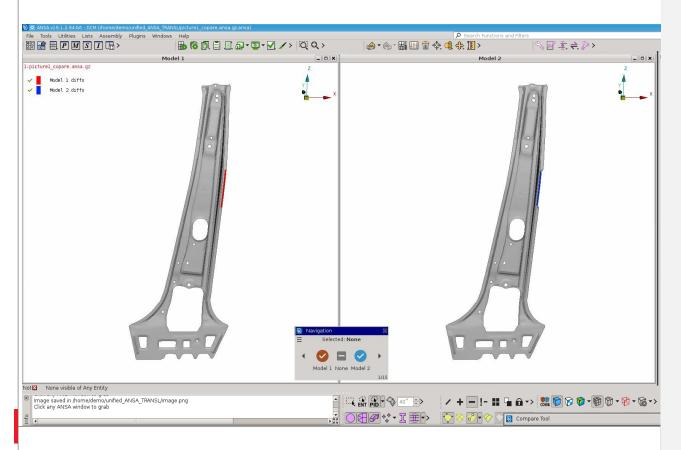
Compare in Detail
uirements





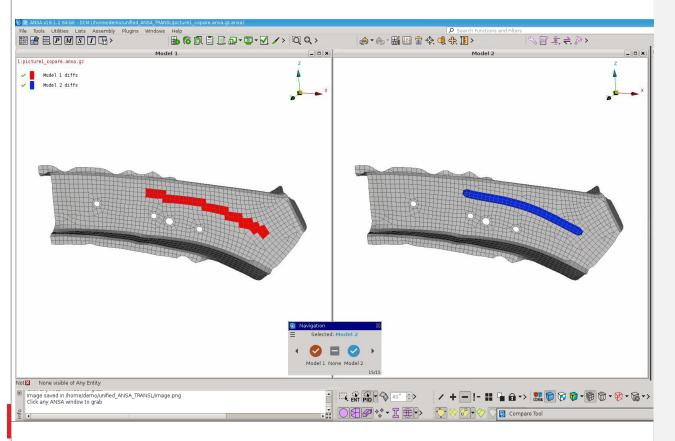
 Examine each pair to explore differences





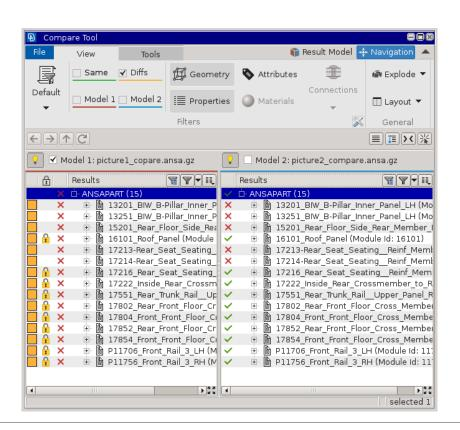
- Examine each pair to explore differences
- For non decisive parts differences, parts can be marked as excluded





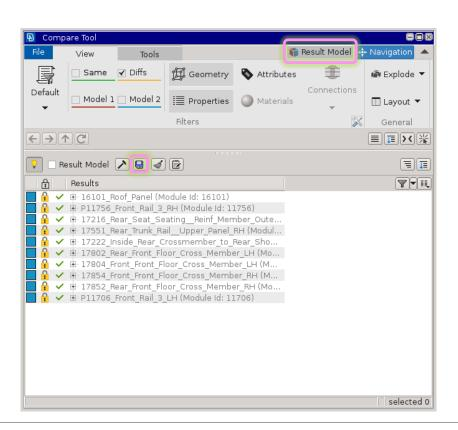
- Examine each pair to explore differences
- For non decisive parts differences, parts can be marked as excluded
- For decisive differences, parts are marked to be kept





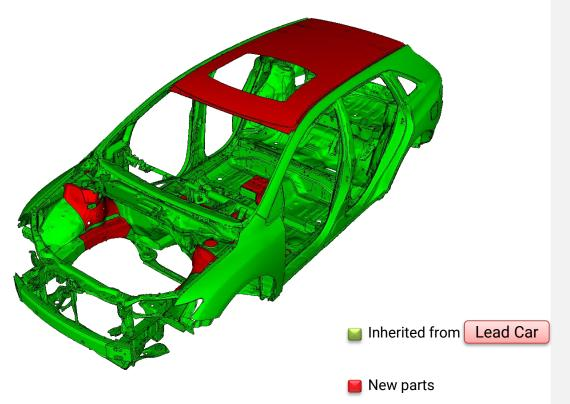
- Examine each pair to explore differences
- For non decisive parts differences, parts can be marked as excluded
- For decisive differences, parts are marked to be kept
- Produce Result Model



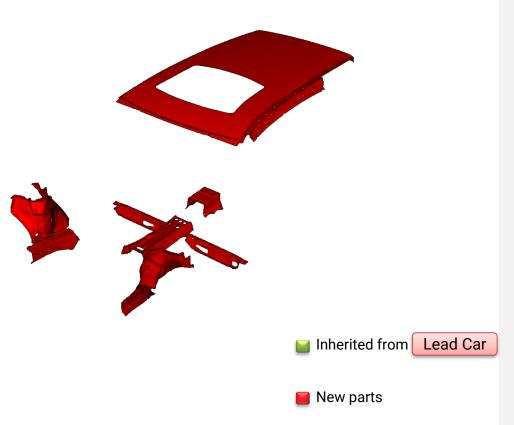


- Examine each pair to explore differences
- For non decisive parts differences, parts can be marked as excluded
- For decisive differences, parts are marked to be kept
- Produce Result Model





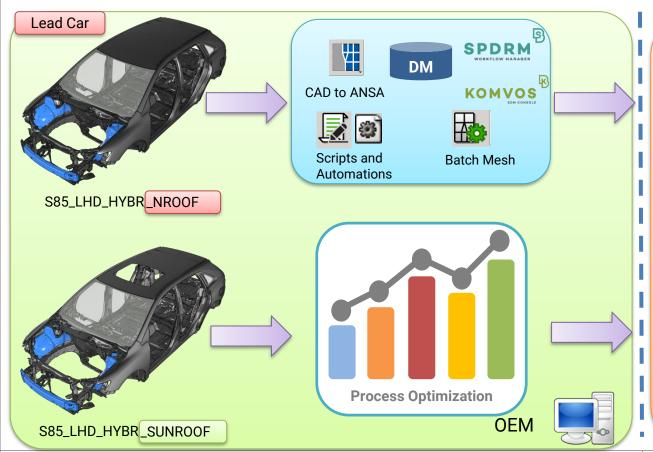
- Examine each pair to explore differences
- For non decisive parts differences, parts can be marked as excluded
- For decisive differences, parts are marked to be kept
- Produce Result Model



- Examine each pair to explore differences
- For non decisive parts differences, parts can be marked as excluded
 - For decisive differences, parts are marked to be kept
 - Produce Result Model



Outcome





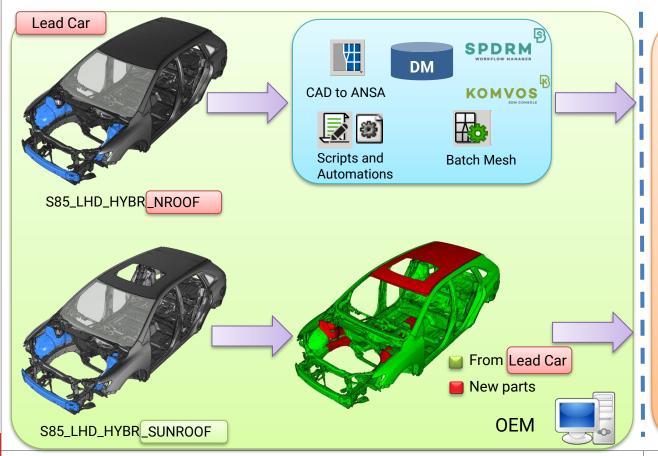
- 100% Ready2Run FE-Model
- Pay less than for [





Engineering Service Supplier

Outcome





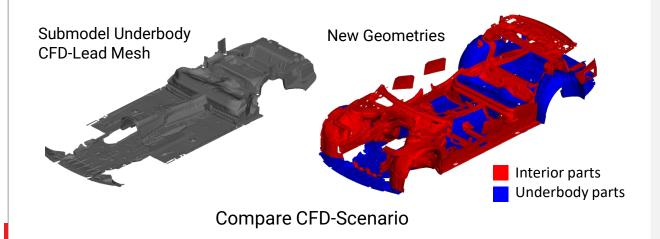
- 100% Ready2Run FE-Model
- Pay less than for [





Engineering Service Supplier


- Transfer individual properties/faces between models
- Mapping purposes: PID, Material names, Stamp mapping process
- Quality check and reporting
- Feedback Mesh representation in ANSA-DM
- Special compare for Composites, Stamp Data
- Compare CFD



Compare Tool Other uses

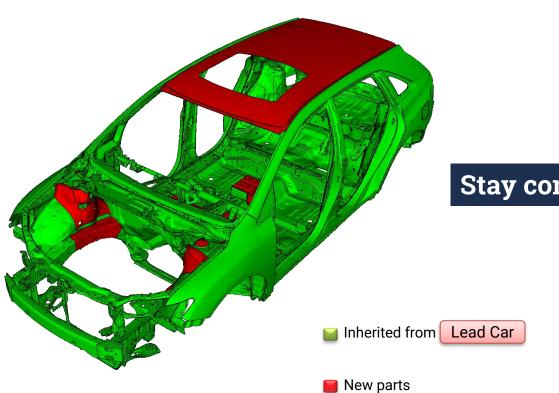


Welds Compare



Compare Report







Stay connected





















Stay connected

Title

Description

Text size no smaller than 16

Text Box