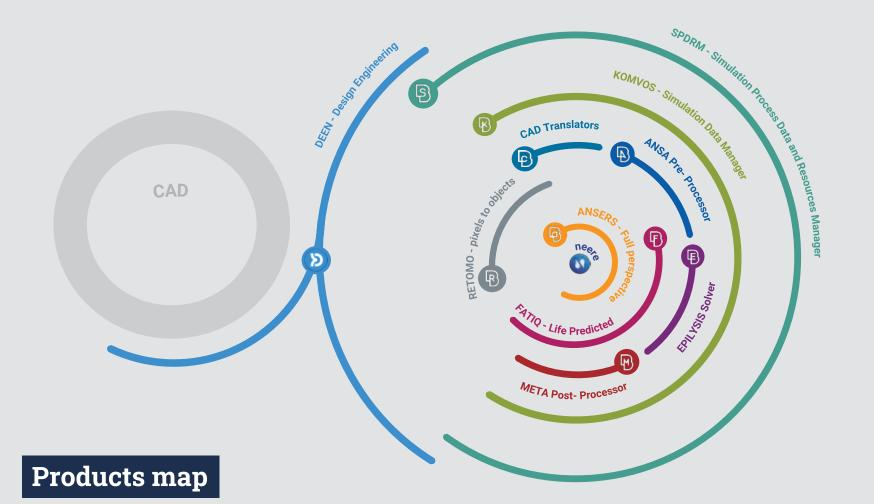


The evolution
of BETA CAE Systems portfolio
in a nutshell

physics on screen

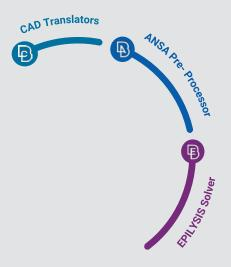


Blast from the Past!



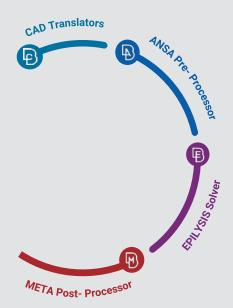














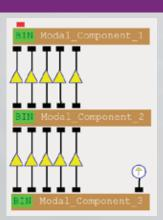
High performance computing with our FEA solver, EPILYSIS



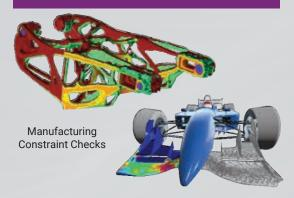
Accelerated Performance



Modal Models



Optimization enhancements

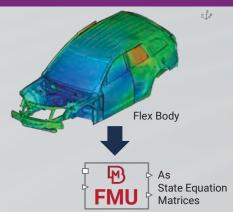


DVPREL for Laminates


AMLS enhancements



Enhanced Flex Body Calculation



New Fluid Structure Coupling



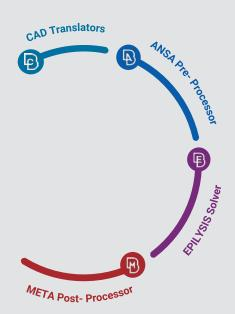




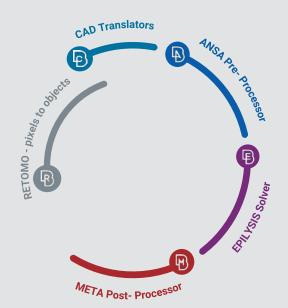
New features and enhancements in EPILYSIS

BETA CAE Systems

Thursday, June 15, 11:00 – 11:30, Session 5C | Jupiter



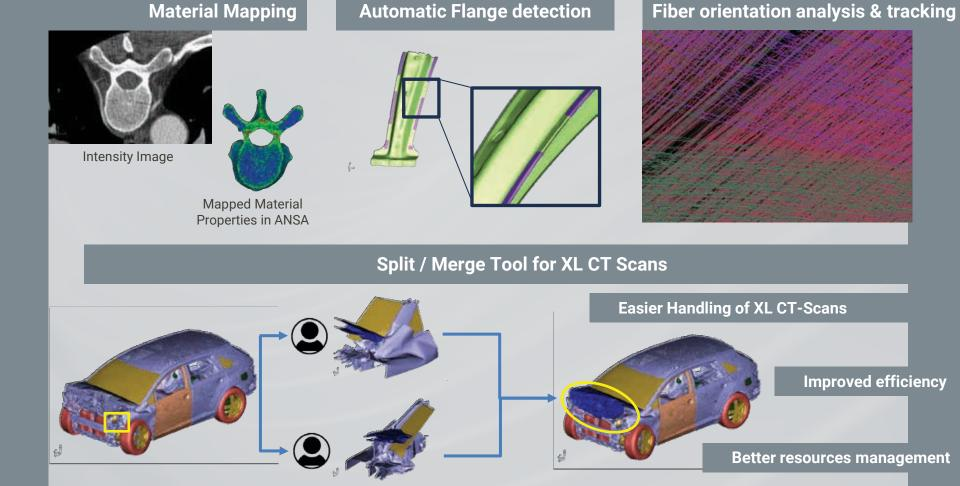






From image data to tessellated models with RETOMO









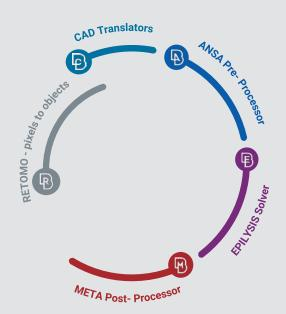
Exploring the latest developments in RETOMO

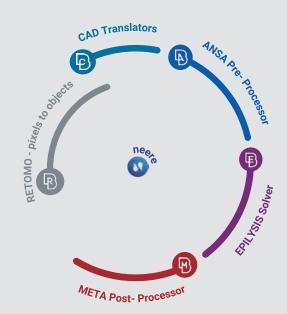
BETA CAE Systems Friday, June 16, 11:00 – 11:30, Session 9D | Saturn



Fiber reinforced material CT Scan processing with RETOMO

Friday, June 16, 12:00 – 12:30, Demo Session 9E | Venus I















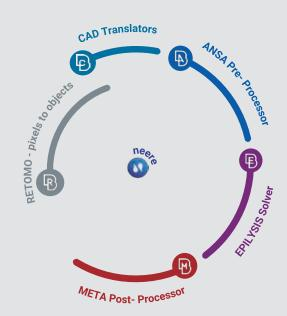
NEERE: Beyond maturity, as a communications and training platform

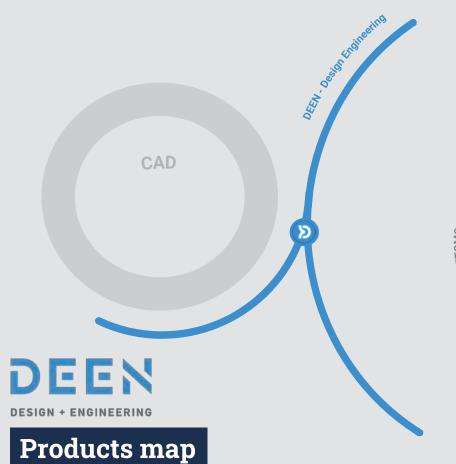
BETA CAE Systems Friday, June 16, 11:00 – 11:30, Session 9C | Jupiter

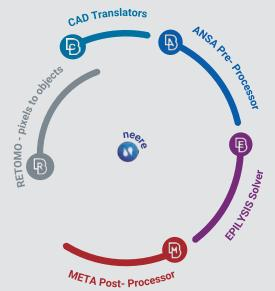


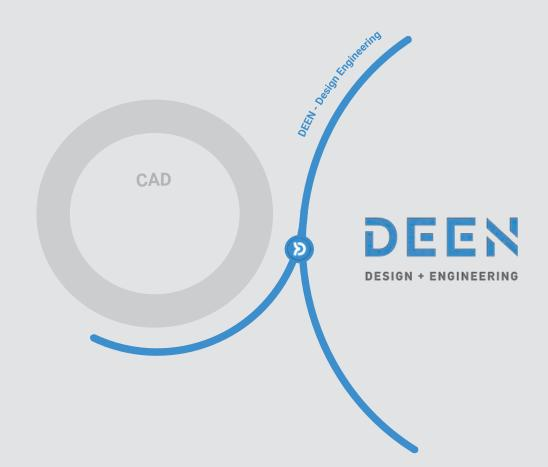
Latest developments and employment of NEERE as a training platform

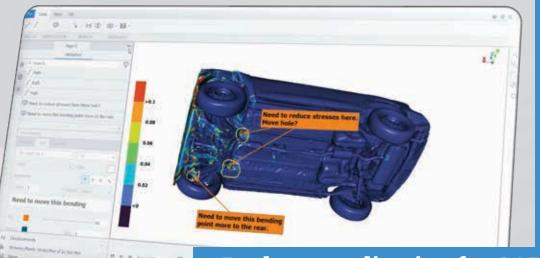
Friday, June 16, 12:00 - 12:30, Demo Session 9G | Mars I













Desktop application for CAD and CAE engineers

Review designs and simulation results

Allow designers to understand CAE proposals through an easy-to-handle tool

CAE

Boost product evolution cycles

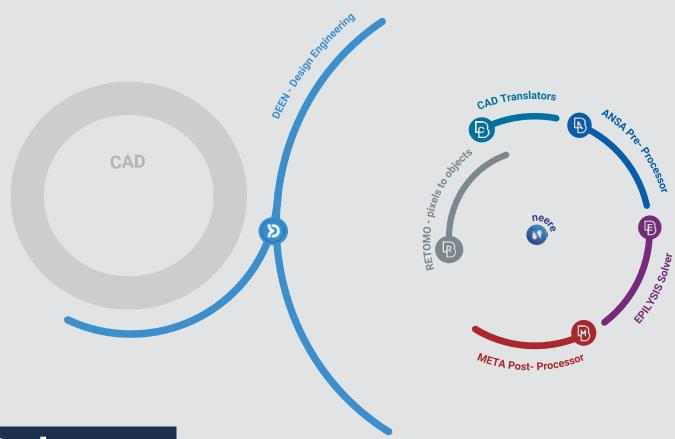




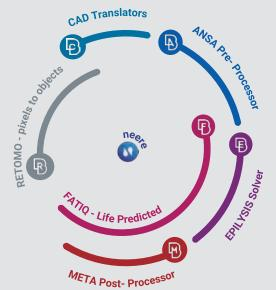


DEEN for simulation driven design

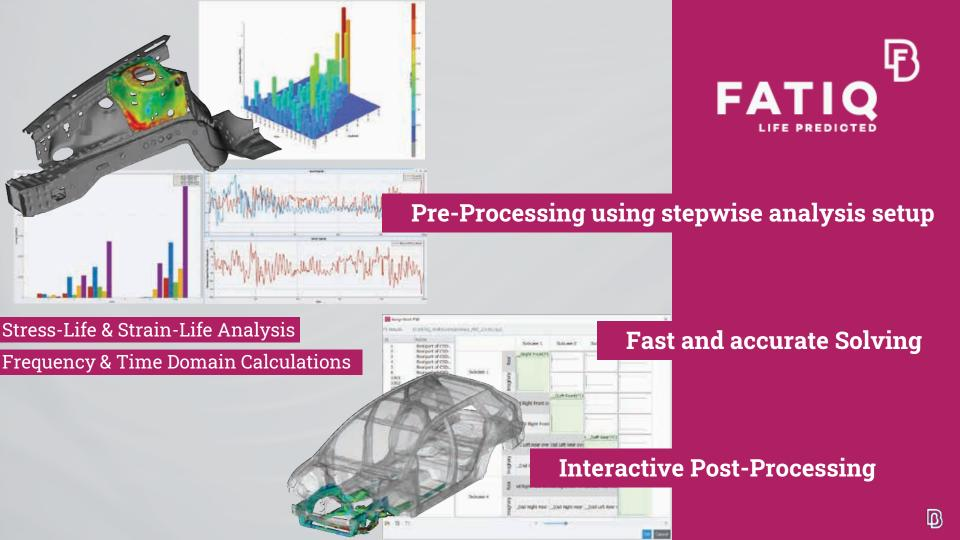
Wednesday, June 14, 16:00 – 16:30, Demo Session 3E | Venus I















FATIQ – The comprehensive platform for streamlined fatigue analyses

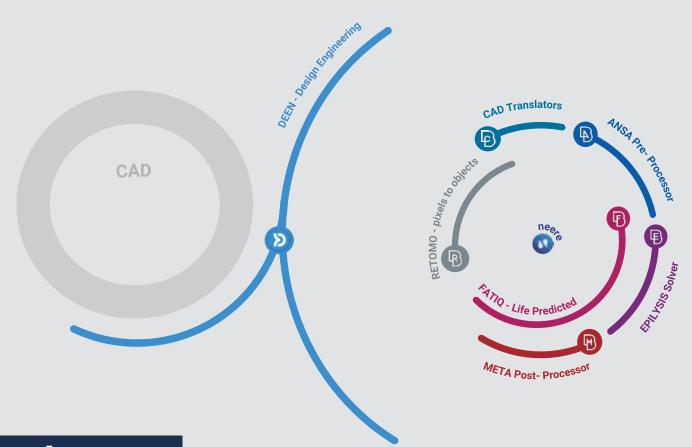
BETA CAE Systems

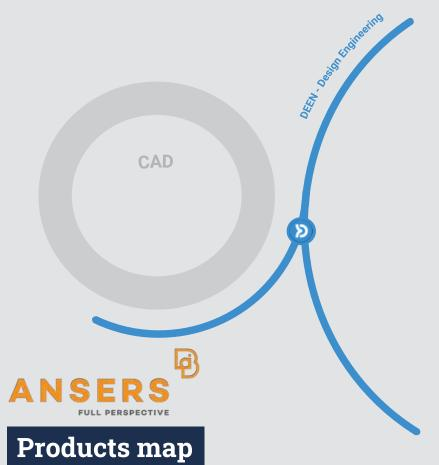
Thursday, June 15, 10:00 – 10:30, Session 4 | Audimax

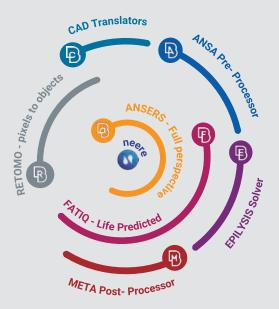


Key features and use cases of FATIQ

Thursday, June 15, 14:00 – 14:30, Demo Session 6E | Venus I

















ANSERS: The single point-of-truth for simulation and physical test data

BETA CAE Systems

Thursday, June 15, 09:30 – 10:00, Session 4 | Audimax




ANSERS use cases

Thursday, June 15, 11:00 – 11:30, Demo Session 5F | Venus II

+add-ons







+Machine Learning toolkit

More brain power in Engineering Simulation



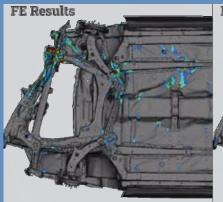
Predict Simulation Results – Machine Learning

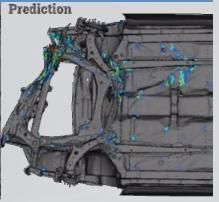






Field Results Prediction





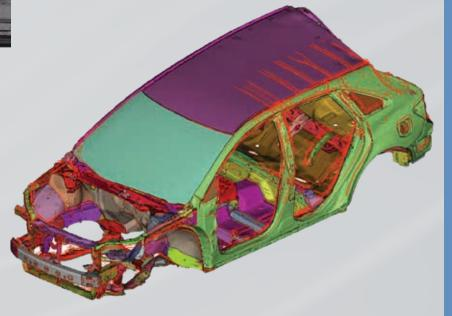
Elastic Modes Prediction

Response	Value (Hz)
First Torsional	27
First Lateral Bend	37
First Vertical Bend	33

Mode classification

Mode Number		
1		
2		
3		
4		
5		
6		
7		
8		

Vertical Bending
Lateral Bending
Torsional
Vertical Bending
Lateral Bending
Torsional
Torsional
Vertical Bending



More brain power in Engineering Simulation



Machine Learning Tools for accelerating CAE and unleashing Design Exploration

BETA CAE Systems Friday, June 16, 10:00 – 10:30, Session 8 | Audimax



Machine Learning Design Variable and Feature-based training and simulation results prediction

Wednesday, June 14, 16:30 – 17:30, Demo Session 3E | Venus I

Applications of ML tools, in collaboration with Morphing, DOE and Optimization



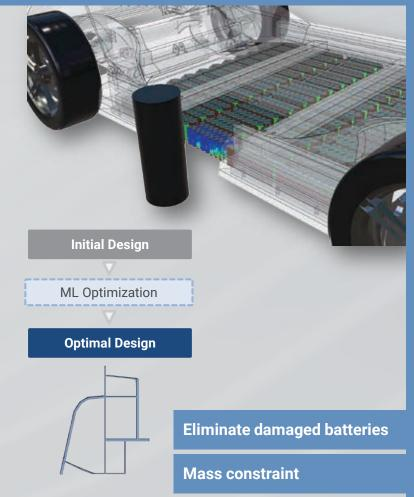






Occupant injury prediction

Safety features optimization



More brain power in Engineering Simulation



Prediction of Occupant safety utilizing Machine Learning and CARLA Autonomous drive simulation software

BETA CAE Systems Friday, June 16, 12:00 – 12:30, Session 9A | Audimax



Optimization and quick verification of an electric vehicle side-frame design using Machine Learning methods

BETA CAE Systems Friday, June 16, 11:30 – 12:00, Session 9A | Audimax



+Smoothed Particle
Hydrodynamics (SPH)
solver

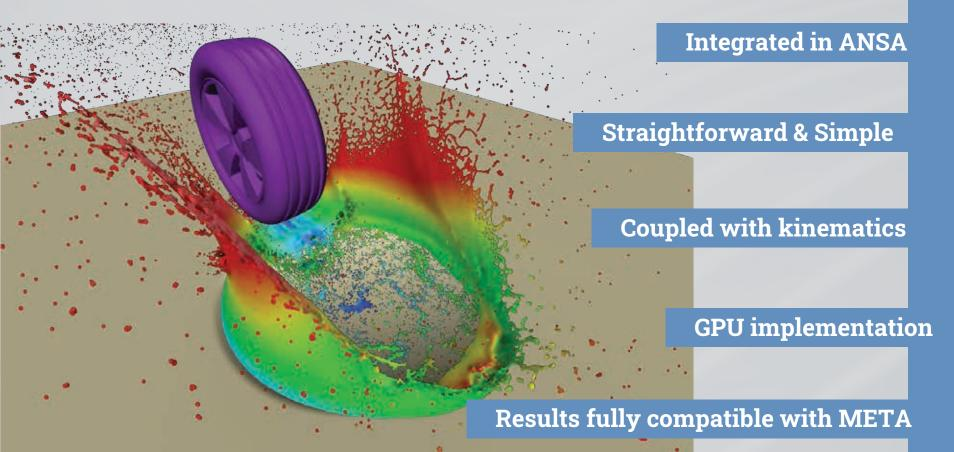
Make effortless hydrodynamic simulations







Easy and fast simulation of complex problems with large displacements and free surface fluid flows

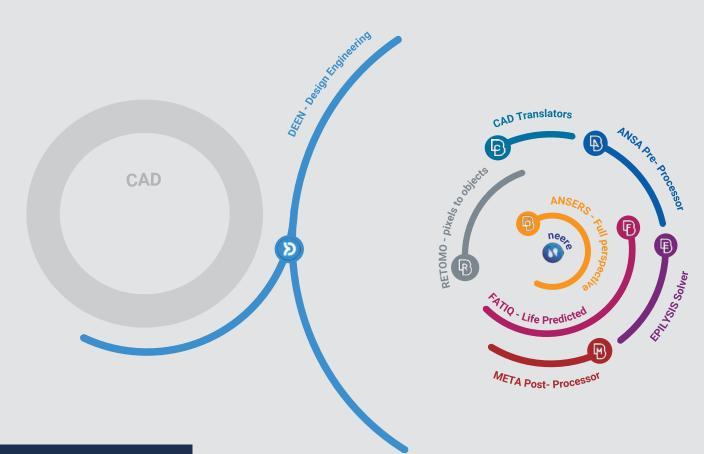


Effortless hydrodynamic simulations with SPH solver



Effortless hydrodynamic simulations with ANSA SPH solver

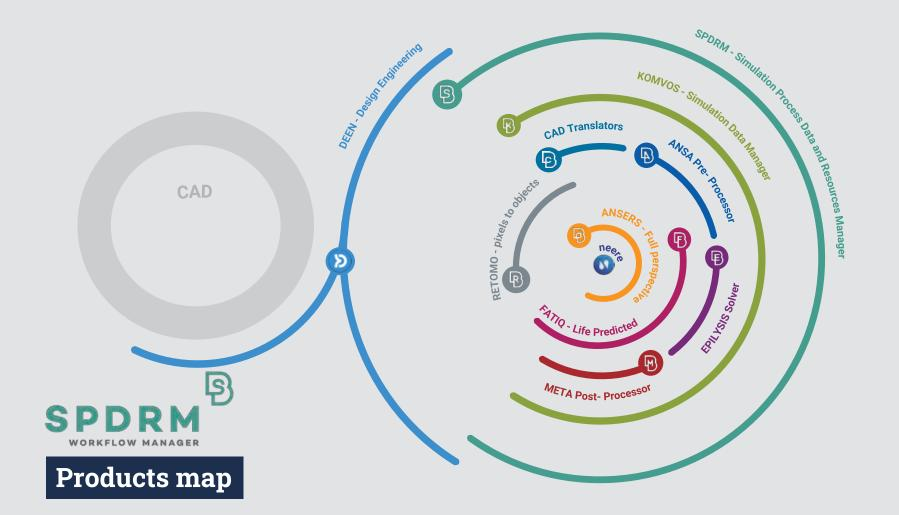
Thursday, June 15, 17:30 - 18:00, Demo Session 7G | Mars I

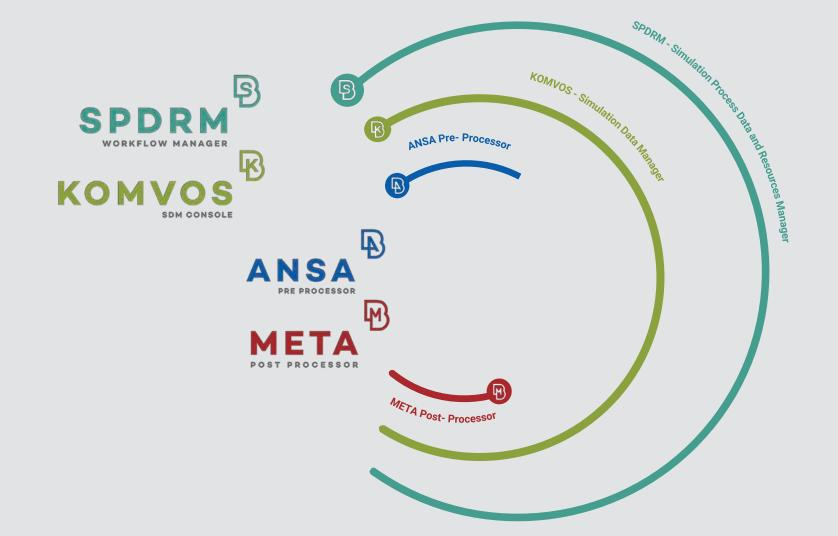


Products map





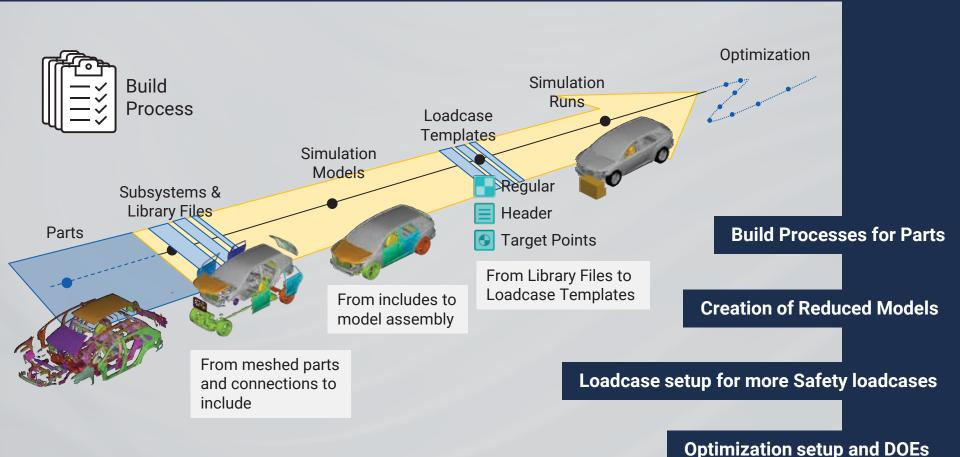




Modular Environment – Streamlining Simulation Run preparation end-to-end







Unleash the potential of your simulation activity



Streamlining simulation run preparation with an end-to-end modular methodology

BETA CAE Systems

Thursday, June 15, 11:00 – 11:30, Session 5A | Audimax

Unleash the potential of your simulation activity



Design Optimization in the Modular Environment: from setup to HPC submission and post-processing Thursday, June 15, 17:00 – 17:30, Demo Session 7E | Venus I



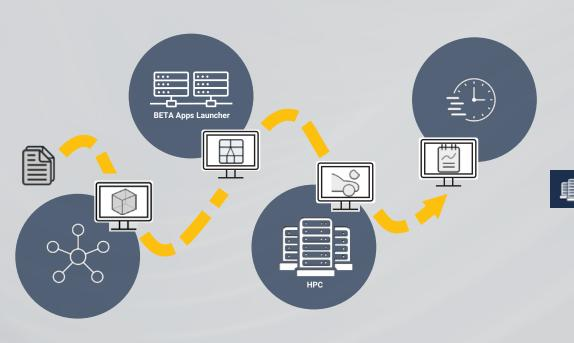
Data insights: Keeping track, discovering, process reviewing, and accelerating decision making Thursday, June 15, 17:30 – 18:00, Demo Session 7E | Venus |

SPDRM – Unlocking the power of Process Management

















Simulations across borders: Multi-site collaboration with SPDRM









Effective and efficient collaboration among geographically dispersed teams













Unleash the potential of your simulation activity



Unlocking the power of process management with SPDRM

BETA CAE Systems
Wednesday, June 14, 16:30 – 17:00, Session 3C | Jupiter



Simulations across borders: using SPDRM's multi-site collaboration to unite global teams

BETA CAE Systems Wednesday, June 14, 17:00 – 17:30, Session 3C | Jupiter

Reintroducing KOMVOS as an SPDM desktop client













Model Build coordinator

Data search and navigation

Process Management

HPC Submission & Monitoring

Results review & comparison

Optimization Studies & ML

Test Results review

Unleash the potential of your simulation activity



Reintroducing KOMVOS as a simulation data and process management desktop client

BETA CAE Systems

Wednesday, June 14, 16:00 – 16:30, Session 3C | Jupiter

Addressing challenges in the BiW model build-up process in AUDI AG A robust -yet simplified- BiW build-up process, enabling process management and continuous communication between the users **SUPPLIERS Simplified process Eliminating errors Robust workflow** SDM **USER Progress** management **Settings Communication with users**







Addressing challenges in the BiW model build-up process in AUDI AG

BETA CAE Systems

Thursday, June 15, 12:00 – 12:30, Session 5A | Audimax









Solutions for ...







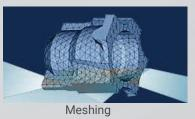








Unified Geometry & Mesh











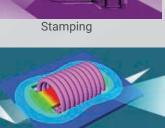




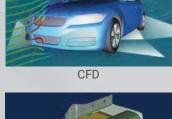













Model Improvements

& Parameterization



Optimization



Process Automation







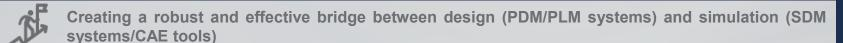
Solutions for...

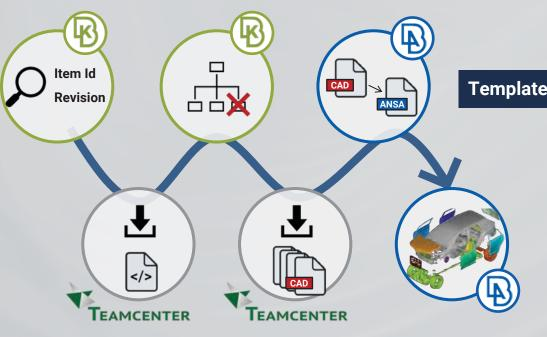
Streamlining data extraction from Teamcenter











TC plugin in KOMVOS and ANSA

Template-driven CAD BOM to CAE Structure mapping

Only download from TC new CAD data

CAD2ANSA on local or remote resources

Subsystem update in ANSA

Bridging the gap between Design and Analysis

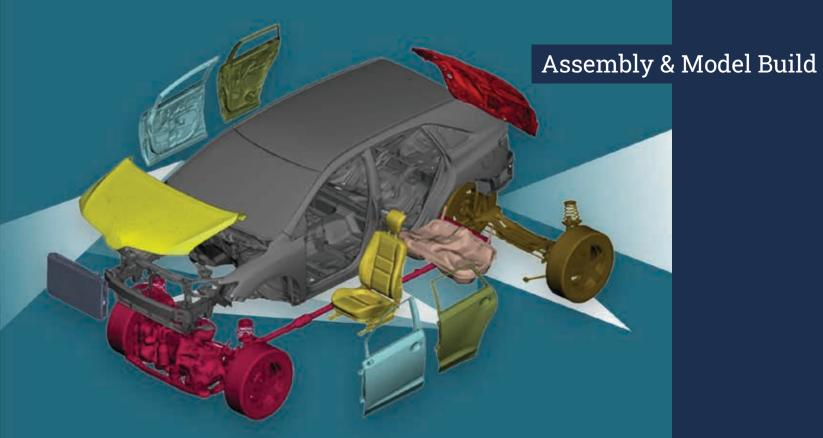


Streamlining data extraction from Teamcenter:
Latest approaches to CAE Structure creation and maintenance

BETA CAE Systems

Wednesday, June 14, 17:30 – 18:00, Session 3C | Jupiter

Solutions for...









Easily identify and prepare the parts for CAE analysis, in case of midsized vehicles (> 30000 parts)

Automatic identification of part type

Automatic build of parts according to part type



Revamping assembly validation & Model Build



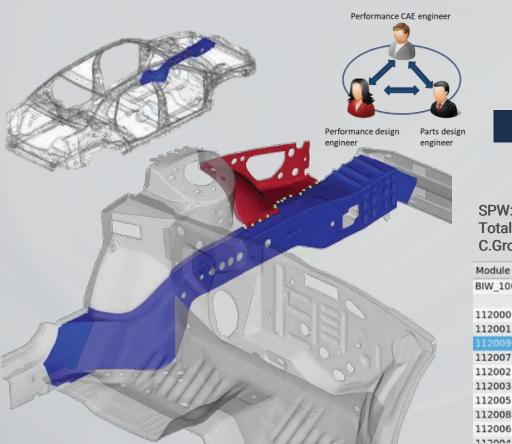
Revamping Model Build: Al and Part Build at the service of CAE modeling teams Thursday, June 15, 16:00 – 16:30, Demo Session 7E | Venus I

Connections Navigator: A new approach to assembly validation









Navigate per Study part / Connectivity group

Mark & modify model's connections

SPW: 96
Total Welds: 96

C.Groups: 102009 - 121003

Module Id	Name	(V)-III)>
BIW_100	+ 🖺 BIW	
	- 🗎 01	_FRONT_MODULE
112000	- 0	01_RAIL FRONT L
112001		F-MC-SUBFRAI
112009		RAIL-L-I
112007		RAIL-L-O
112002		RAIL_MIDDLE_
112003		RAIL_MIDDLE_
112005		RAIL_MIDDLE_
112008		RAIL_PLATE_2-
112006		B RAIL REINFOR

DAIL DEINEOD

Special draw modes

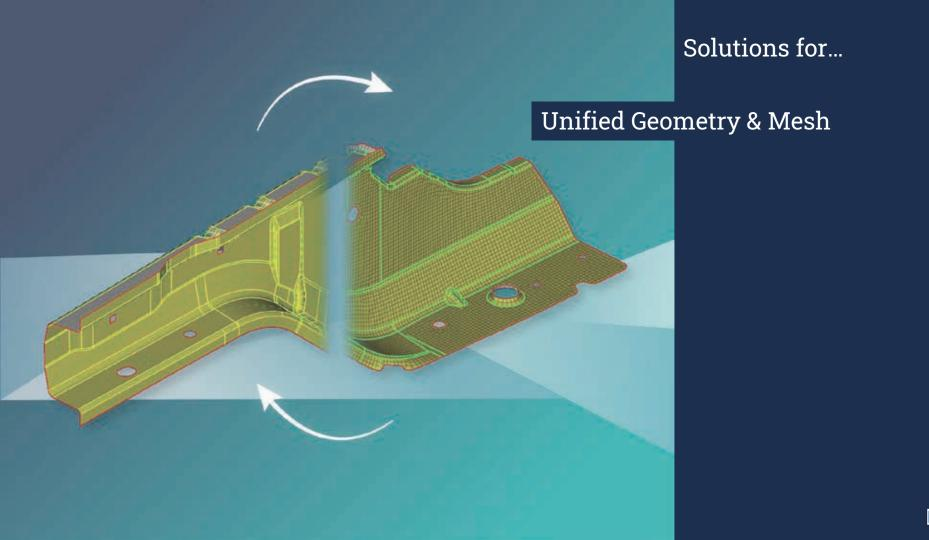
Reporting features

Revamping assembly validation & Model Build



Connections navigator: A new approach to assembly validation

Thursday, June 15, 17:00 – 17:30, Demo Session 7G | Mars I



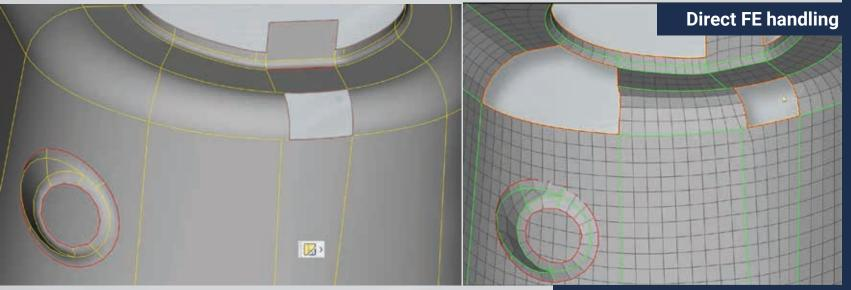






Directly work on the Geometry/ Mesh, without the need to constantly activating functions from the module menus

Geometry & Mesh manipulation in one function



Workflow-oriented functionality

Significant boost in productivity

Unified Geometry & Mesh handling: A Game Changer



A new user experience in ANSA

BETA CAE Systems


Wednesday, June 14, 14:30 – 15:00, Session 2 | Audimax



A new approach for Geometry & Mesh handling

Thursday, June 15, 11:00 – 11:30, Demo Session 5E | Venus I

Solutions for...

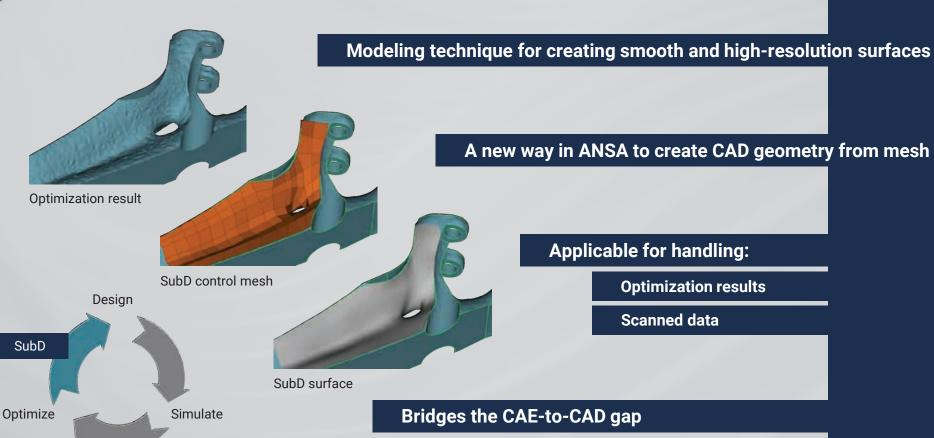


From mesh to SubDivision surfaces





Create smooth surfaces from complex meshes (e.g. coming from topology optimization results or 3D scanners)






From complex meshes to smooth surfaces: the new SubD approach Thursday, June 15, 17:30 – 18:00, Demo Session 7F | Venus II

Structured meshing: Challenges and solutions









Fast & easy Hexa and Penta mesh, including more parts and keeping as much detail as possible

MapBlock: Automatic identification and meshing of mappable areas



Volumes decomposition



Easy treatment and modification of revolute meshes





Structured meshing: Challenges and solutions

Thursday, June 15, 12:30 – 13:00, Demo Session 5E | Venus I



Efficient middle meshing - A benchmark on a BMW headlight housing part

BETA CAE Systems
Wednesday, June 14, 17:00 – 17:30, Session 3D | Saturn

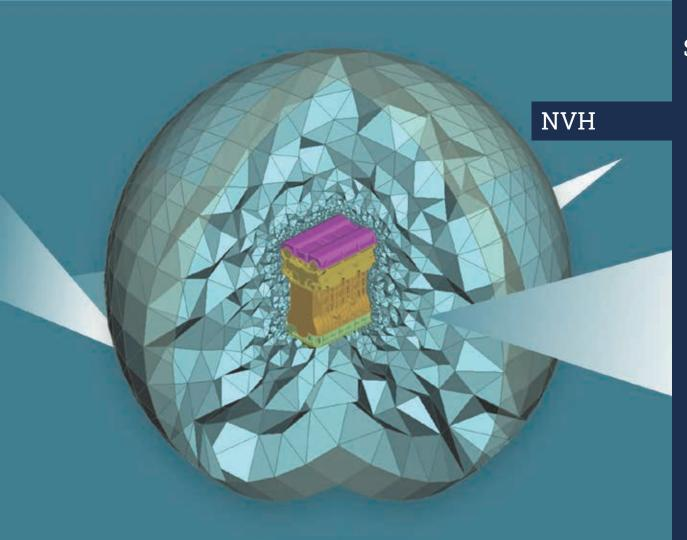


Efficient middle meshing

Thursday, June 15, 12:00 – 12:30, Demo Session 5E | Venus I



Understand and exploit the capabilities of Batch Meshing Thursday, June 15, 11:30 – 12:00, Demo Session 5E | Venus I








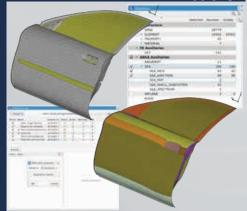




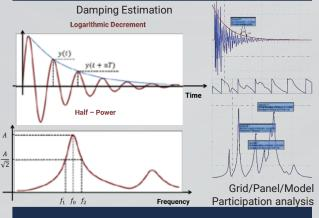
Vibroacoustic coupling



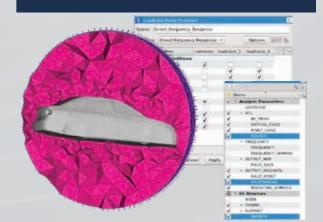
Statistical Energy Analysis tools



New tools in META



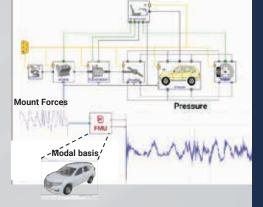
ANSA for ACTRAN



NVH-Console Developments



Calculations based on reduced models in META



Reduce noise - Increase comfort



Latest and future developments in NVH

BETA CAE Systems

Thursday, June 15, 16:00 – 16:30, Session 7C | Jupiter



Comparison of the numerical accuracy of Superelements and FRF Assembly

BETA CAE Systems

Thursday, June 15, 17:00 – 17:30, Session 7C | Jupiter



Vibroacoustic Coupling: a new approach

BETA CAE Systems

Thursday, June 15, 17:30 – 18:00, Session 7C | Jupiter



FMI/FMU: Making detailed CAE simulation models accessible to all Engineers

Thursday, June 15, 11:30 - 12:00, Demo Session 5G | Mars I



New optimization capabilities in NVH-Console

Thursday, June 15, 14:00 - 14:30, Demo Session 6F | Venus II




Introducing Statistical Energy Analysis support in ANSA

Thursday, June 15, 14:30 - 15:00, Demo Session 6F | Venus II



ANSA for ACTRAN

Friday, June 16, 11:00 - 11:30, Demo Session 9G | Mars I





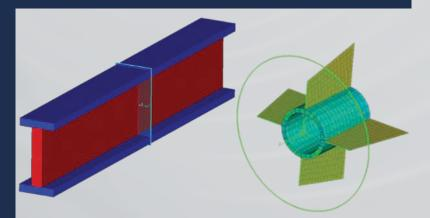




Complete modeling of bolts



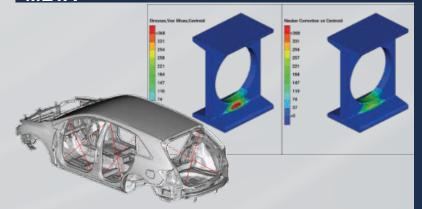
Calculation of complex cross-sections



Continuous support of solvers techniques



Incorporation of new durability methods in META




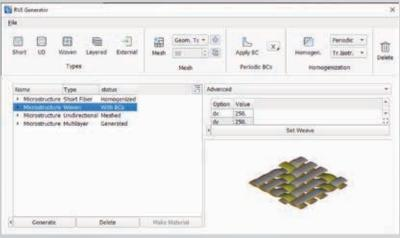




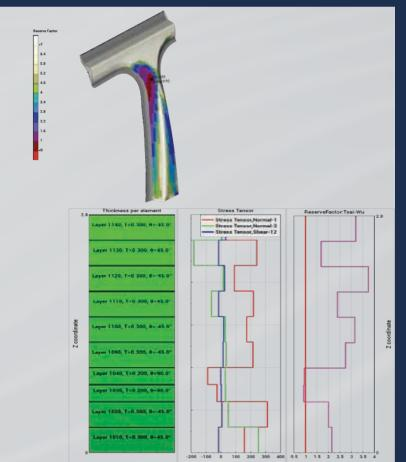


Reinforced RVE treatment





Full support of Ansys Laminates



Employ the right tools for Durability & Composites modeling



Latest and future developments in simulations for durability and composites materials-made structures

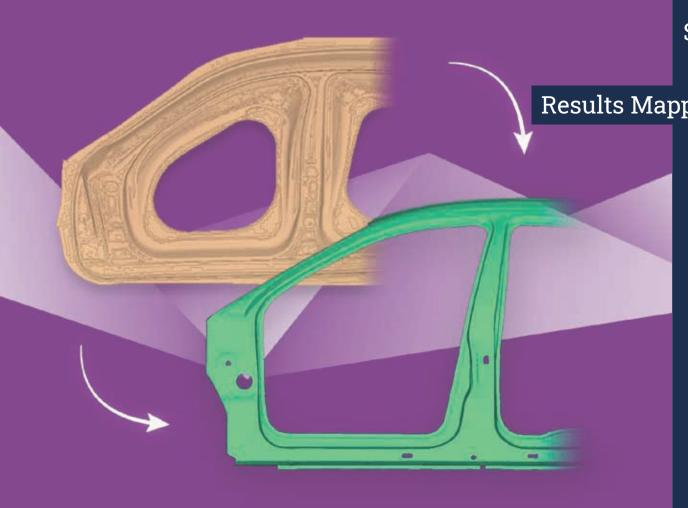
BETA CAE Systems

Thursday, June 15, 12:00 – 12:30, Session 5C | Jupiter



Introducing the redesigned Representative Volume Element (RVE) Generator Tool

Thursday, June 15, 15:00 – 15:30, Demo Session 6E | Venus I



Results Mapping

Unleashing the full potential of Mapping applications











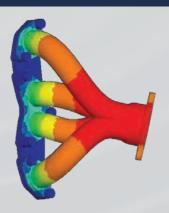
Pressure Distributions



Thinning



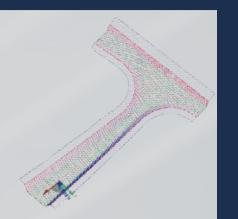
Nodal Temperatures



Stresses & Plastic Strains




Material Orientations



Unleashing the full potential of Mapping applications



Simulation coupling and transferring of results across calculations Wednesday, June 14, 17:00 – 17:30, Demo Session 3F | Venus II






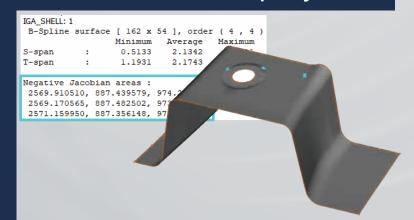




*IGA keyword family



IGA shell quality metrics



Trimmed patch IGA creation, with optional feature manager support



Conversion from IGA to Geometry



Unique features & Cutting-Edge technology for Crash solvers



Methods and Tools for IGA models for LS-DYNA

BETA CAE Systems

Thursday, June 15, 12:30 – 13:00, Session 5D | Saturn

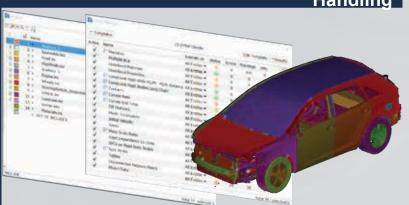
Complete simulation environment for all Safety protocols








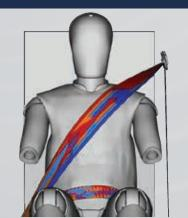


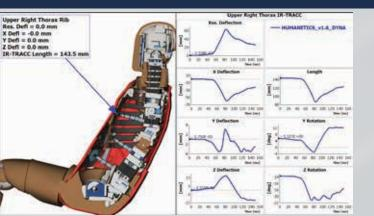


Continuous updates of Pedestrian & Interior Safety protocols



Updates in ATDs, seat positioning and restraining





Complete simulation environment for all Safety protocols



Latest and future developments in Crash & Safety

BETA CAE Systems
Friday, June 16, 11:00 – 11:30, Session 9A | Audimax



Automation of ANSA and META to evaluate occupant performance and seat structure for robustness

BETA CAE Systems Wednesday, June 14, 16:00 – 16:30, Session 3A | Audimax



ANSA & META for Occupant Safety

Thursday, June 15, 12:00 - 12:30, Demo Session 5F | Venus II



Modular Run Management for Pedestrian / FMVSS201 analysis

Thursday, June 15, 12:30 - 13:00, Demo Session 5F | Venus II







Out-of-position, vulnerable road users



Validated kinematics

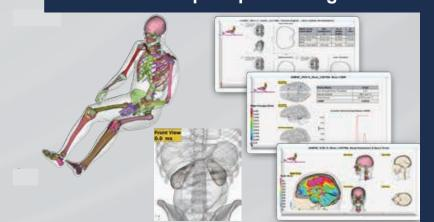




Model variants creation based on BMI changes



HBM advanced post-processing



State-of-the-art Human Body modeling for CAE



Bringing Human Body Models to life. The future in Safety simulations

BETA CAE Systems

Thursday, June 15, 14:00 – 14:30, Session 6A | Audimax



Assessment of abdominal and skeletal loadings and kinematics during frontal impacts: employing a novel tool for HBM variants generation based on the occupant's BMI

BETA CAE Systems Thursday, June 15, 14:30 – 15:00, Session 6A | Audimax




Addressing positioning challenges for ATDs and HBMs: embracing the ANSA approach in industrial safety applications

BETA CAE Systems

Thursday, June 15, 17:00 – 17:30, Session 7A | Audimax





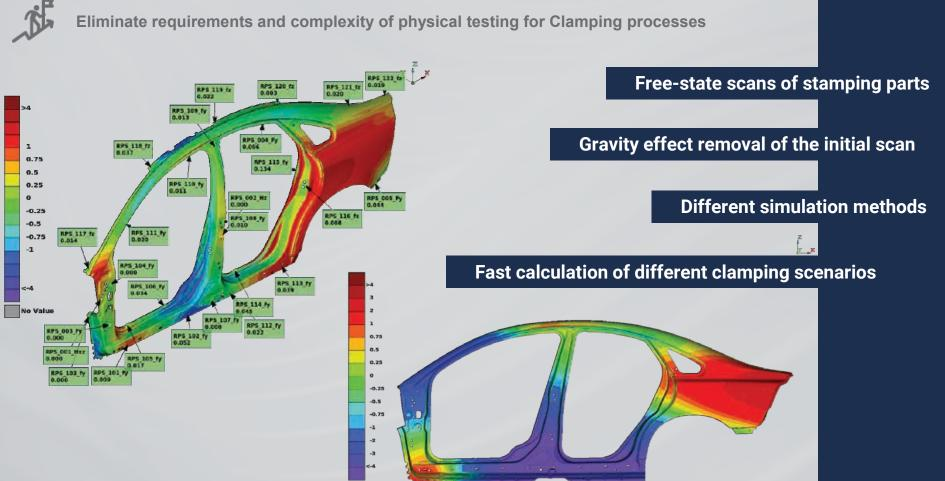
Meet the benefits of Stamping Simulation











Meet the benefits of Stamping Simulation



Eliminating physical Clamping processes with the aid of Engineering Simulation

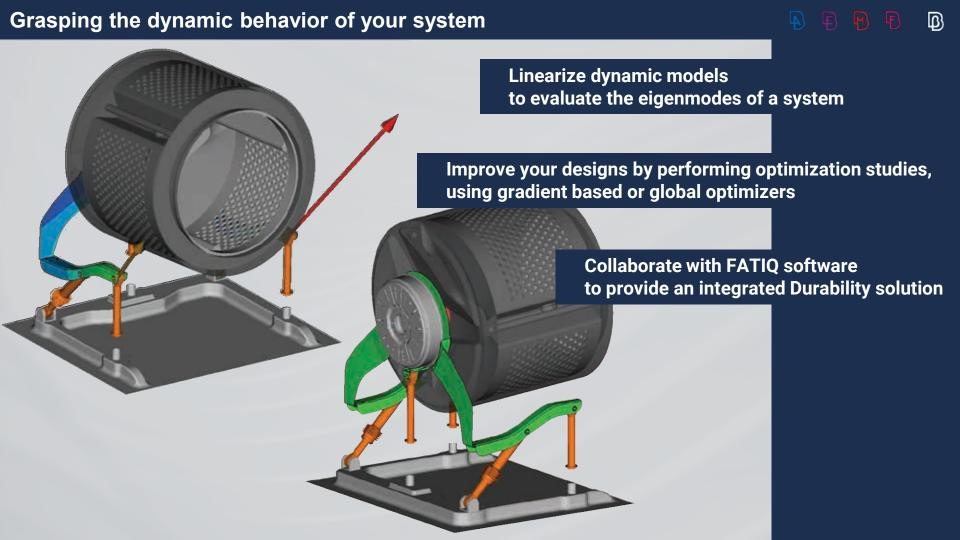
BETA CAE Systems, Thales Friday, June 16, 11:30 – 12:00, Session 9C | Jupiter



The pillar-functionality of the "stamp-crash" process

Thursday, June 15, 16:00 – 16:30, Demo Session 7G | Mars I






Grasping the dynamic behavior of your system



Latest Developments in Kinetics

Wednesday, June 14, 16:00 – 16:30, Demo Session 3F | Venus II



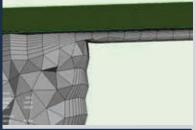
Improve your aerodynamics performance



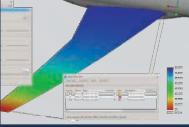






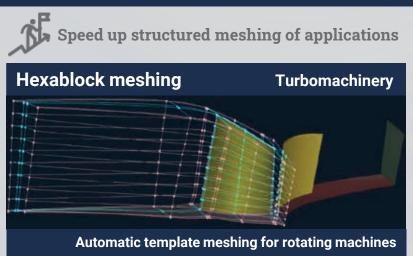



Advanced size field rules

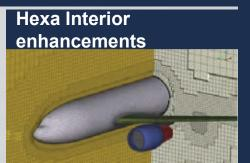


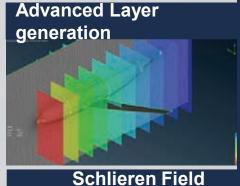
High Order meshing














Improve your aerodynamics performance



Latest and future developments in ANSA & META for CFD

BETA CAE Systems
Thursday, June 15, 16:00 – 16:30, Session 7B | Terra



Best-in-class CFD meshing for the aerospace sector

BETA CAE Systems
Thursday, June 15, 14:30 – 15:00, Session 6B | Terra



Suitability assessment of various meshing strategies for CFD applications

BETA CAE Systems

Thursday, June 15, 16:30 – 17:00, Session 7B | Terra



Hexablock meshing for CFD

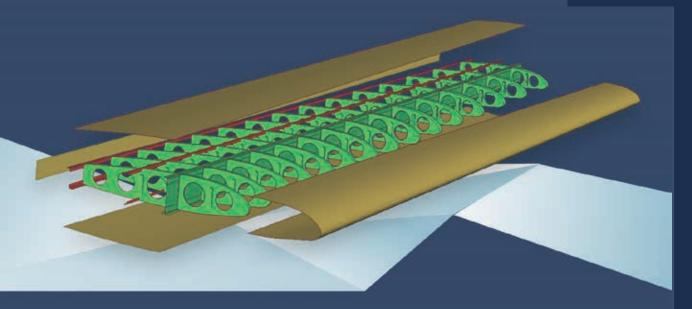
Friday, June 16, 11:00 - 11:30, Demo Session 9E | Venus I



Volume modularity in CFD models: a complete workflow

Friday, June 16, 11:30 - 12:00, Demo Session 9E | Venus I

Aeroelasticity



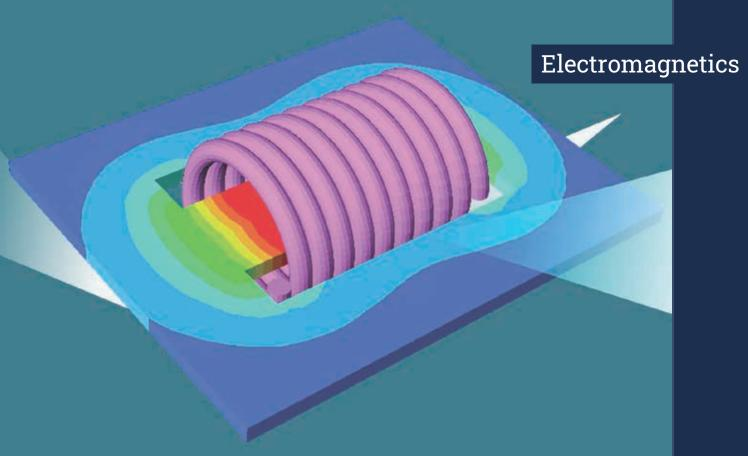


Extending our application solutions to Aerospace Industry



ANSA for Nastran Aeroelasticity

Friday, June 16, 11:30 – 12:00, Demo Session 9G | Mars I







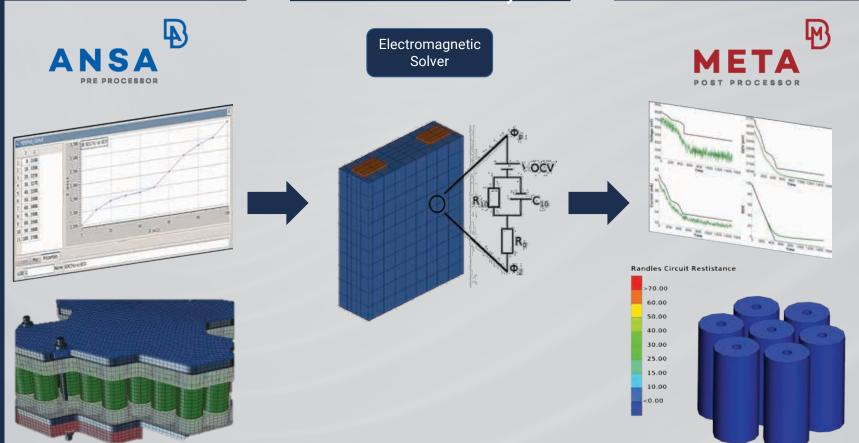
圆





Coupled Thermal, EM & Structural analysis

Electromagnetic 2D & 3D Results



Unlock the complexities of electromagnetic analysis



ANSA and META for battery electromagnetic simulations

BETA CAE Systems


Thursday, June 15, 16:00 – 16:30, Session 7D | Saturn



Computational electromagnetics with ASERIS-BE™

IMACS, BETA CAE Systems

Thursday, June 15, 16:30 – 17:00, Session 7D | Saturn



Translate your ECAD designs into simulation models Automatic generation of multiple models from ECAD files of IPC-2581 format Multiple models from the same ECAD file **User-friendly wizard** Homogeneous Homogeneous Board profile, either imported or custom Volume Layers Stack-up and component editing Full 3D Metallization Metal fraction calculation of board and layers Mapping Full 2D Metallization Ready-to-mesh result

Translate your ECAD designs into simulation models

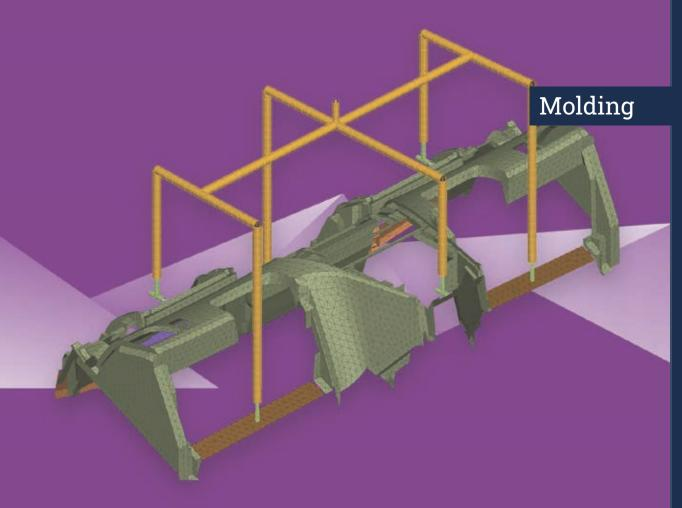


Thermal simulation of PCBs using ANSA ECAD Importer, ANSYS Fluent and META BETA CAE Systems, Thales
Thursday, June 15, 17:00 – 17:30, Session 7D | Saturn



ECAD Importer: A gateway to FEA simulations for PCBs

Friday, June 16, 11:00 – 11:30, Demo Session 9F | Venus II






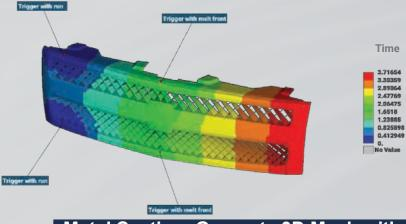




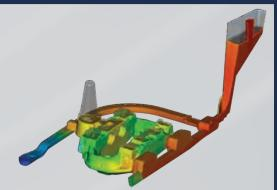




Variable triggering of gates



Metal Casting: Generate 3D Mesh with ANSA



Making the most of Injection Molding



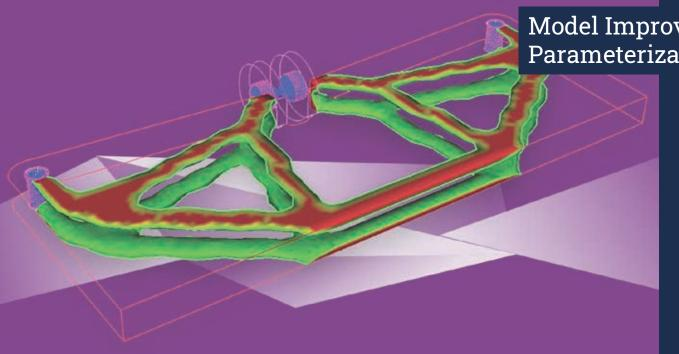
Adopt injection molding manufacturing effects to improve parts' crash worthiness

BETA CAE Systems, MATFEM Ingenieurgesellshaft mbH *Wednesday, June 14, 16:30 – 17:00*, Session 3D | Saturn



3D Mesh generation in ANSA for metal casting simulation with PROCAST – The Brembo automated process

BETA CAE Systems, Brembo S.p.A. Wednesday, June 14, 17:30 – 18:00, Session 3D | Saturn



Model Improvements,
Parameterization & Optimization

Discovering the Optimum Design

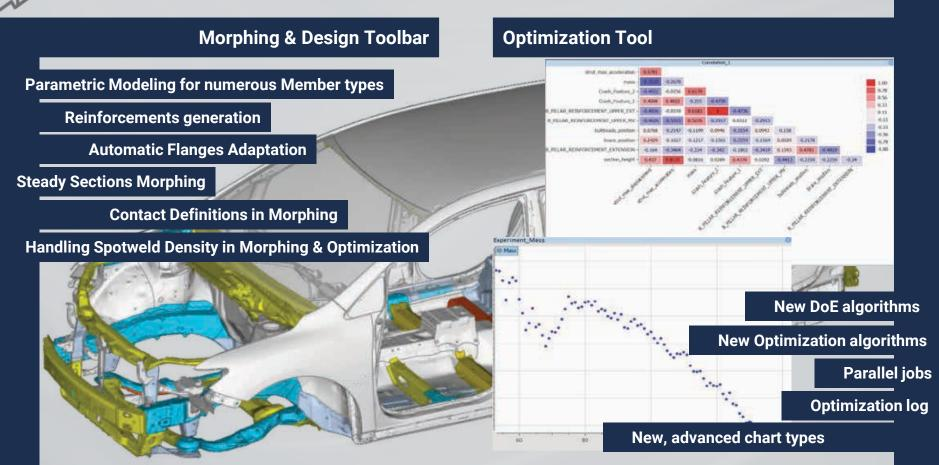








Racilitatedhe enicest igadio amfuretibudan forleh teraigtiset ann parametribede sfignency



Discovering the Optimum Design



Latest and future Developments in Morphing and Design Toolbar

BETA CAE Systems

Wednesday, June 14, 17:30 – 18:00, Session 3B | Terra



Latest and future Developments in the Optimization Tool

BETA CAE Systems Wednesday, June 14, 17:30 – 18:00, Session 3B | Terra



Design tools for the Analysts

Wednesday, June 14, 12:30 - 13:00, Demo Session 5G | Mars I



Find optimal designs of your parametric ANSA model using the embedded Optimizers in the Optimization tool

Thursday, June 15, 14:30 - 15:00, Demo Session 6G | Mars I

Process Automation



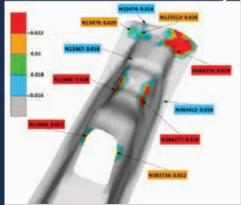
Minimizing turnaround time with Process Automation



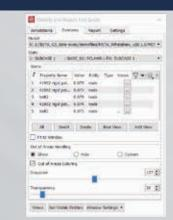




Optimized visualization & clarity



Intuitive custom interfaces



Advanced data calculations



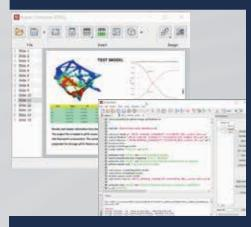


Seamless integration into high-performance

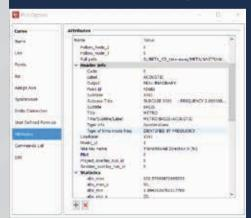
environments



Streamlined workflows



Efficient info storage/ retrieval



Minimizing turnaround time with Process Automation



META Automation: Best practices and proven techniques Wednesday, June 16, 16:30 – 17:00, Demo Session 3G | Mars I




Breaking down the interoperability barrier among different FEA software Working on multidisciplinary simulation workflows, where several solvers are involved **Common model definition** Stamping Thermal Crash **Different analysis types Different entity definitions** Crash **Different material models NVH**

Increase the effectiveness of your modeling processes



Breaking down the interoperability barrier among different FEA software Friday, June 16, 12:00 – 12:30, Session 9C | Jupiter

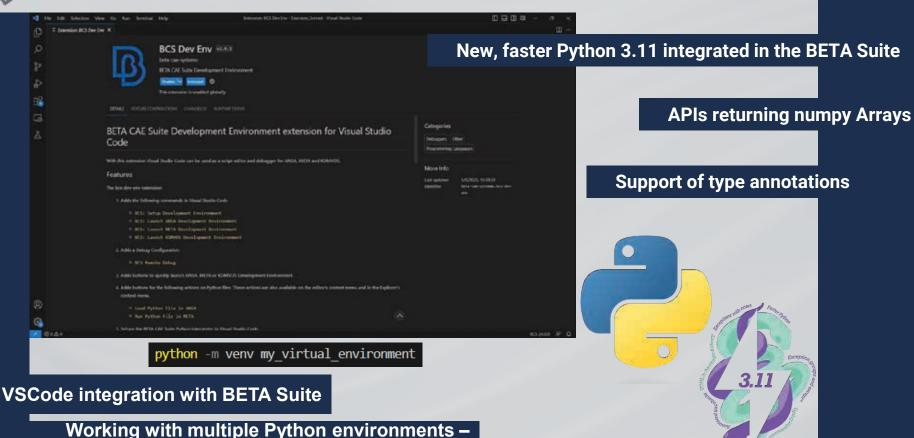








Provide the developer with all the necessary tools to develop error free, high quality Python code



packages

BETA Development Platform



Latest developments and future roadmap of the BETA Development Platform BETA CAE Systems

Friday, June 16, 11:30 – 12:00, Session 9D | Saturn



Script development and package management using Virtual Environments and VSCode Wednesday, June 14, 17:30 – 18:00, Demo Session 3G | Mars I



Let's go!



















Stay connected

